# Hinges

# Technopolymer certified self-extinguish

#### MATERIAL

Glass-fibre reinforced polyamide based (PA) technopolymer, certified self-extinguishing UL-94 VO, black or grey colour RAL 7040 (C33), matte finish.

#### **ROTATING PIN**

Glass-fibre reinforced polyamide based (PA) technopolymer, certified self-extinguishing UL-94 VO, black or grey colour RAL 7040 (C33), matte finish.

## ASSEMBLY KIT (SEE ASSEMBLY):

- n°4 technopolymer covers (fig.1).
- n°4 technopolymer bushings (fig.2 and fig.3).

#### MOUNTING

- CFMW-AE-VO hinge can be assembled in three different modes:
- With M6 UNI 5933 ISO 10642 countersunk-head screw (not supplied) and screw cover supplied in the kit (fig. 1) to avoid free access to screws.
- With cylindrical-head screw with hexagon socket M6 UNI 5931 ISO 4762 (not supplied) to set with the bushing supplied in the kit (fig.2).
- With M6 UNI 5588 ISO 4032 nut (not supplied) and the bushing supplied in the kit (fig.3). This kind of assembly makes the hinge totally tamper-proof preventing any tampering.

## FEATURES AND APPLICATIONS

The CFMW-AE-VO hinge can be used in all areas for which specific regulations require the use of materials capable of preventing the risk of fire. The different assembly options make this product easy to install on the most common aluminium profiles (30 mm minimum side).

CFMW-AE-VO hinge can be assembled with CFSW. hinge with built-in safety switch CFSW.

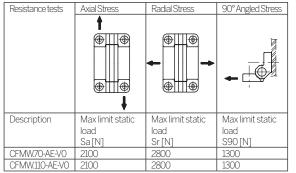
#### ROTATION ANGLE (APPROXIMATE VALUE)

Max 180° (0° and +180° being 0° the condition where the two interconnected surfaces are on the same plane).

Do not exceed the rotation angle limit so as not to prejudice the hinge mechanical performance.

The condition where the two interconnected surfaces are on the same plane is to be strictly verified because the hinge must not be stressed by any negative angle (fig.4).

To choose the convenient type and the right number of hinges for your application, see the Guidelines.



The max static load is the value beyond which the material may break thus prejudicing the hinge performance. Obviuosly, a suitable coefficient must be applied to this value, according to the importance and the safety level of the specific application.

Fig.1	Fig.2



ELESA Original design

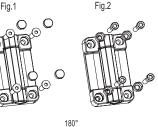
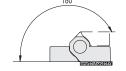
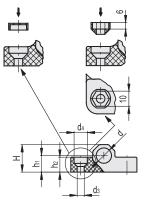


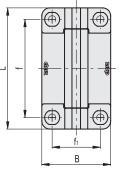


Fig.3









Code	Description	L	В	<b>f</b> ±0.25	<b>f</b> 1 ±0.25	н	hı	h2	d	<b>d</b> 3	d4	C# [Nm]	52
149051	CFMW.70-AE-VO-SH-6	70	60	50	42	25	15	15	13.5	6.5	12	5	80
149051-C33	CFMW.70-AE-VO-SH-6-C33	70	60	50	42	25	15	15	13.5	6.5	12	5	80
149056	CFMW.110-AE-VO-SH-6	110	60	91	42	25	15	15	12	6.5	12	5	125
149056-C33	CFMW.110-AE-V0-SH-6-C33	110	60	91	42	25	15	15	12	6.5	12	5	125

# Suggested tightening torque for assembly screws.





